

TURKISH POLYSTYRENE INDUSTRY FOLLOW-UP REPORT

2017/9 Months





PREFACE

The plastic industry is one of the most important actors of the Turkish economy. Today, the contribution of the plastics industry to the country's economy is gradually increasing with the total production exceeding 9 million tons, and 35 billion dollars' worth of turnover, the approaching direct exports of 5 billion dollars and the annual growth of 12% for the last 10 years.

Our industry, with its production capacity, has reached the second place in Europe and the sixth place in the world. As PAGEV, we continue to lead the industry successfully in the framework of the "Unifying Power" mission of the Turkish Plastics Industry.

We also know that having the right and reliable data and information is the most important part of the solution when we sign the indispensability of Plastics in our lives and sign our work to tackle our industrial problems with concrete steps based on scientific evidence. In this direction we constantly investigate, collect new data, compile and report them. We present our reports that we believe are important for the development of our industry and our booklets containing important information to the plastics industry representatives, stakeholders and public institutions.

As PAGEV, we prepared a report set that will contribute to the industry in a serious way in the face of our long and dedicated researches. With our reports, we made booklets with the comments of our expert reporters about the point where the Turkish Plastics Industry is in the right and reliable light, common problems and what should be the search for concrete solutions. We believe that our reports and information set will benefit all of our stakeholders, especially our members, and will guide the plastics world. At the same time, we are pleased that our public institutions have reached the most up-to-date and accurate information about the plastics industry.

On the other hand, with our sector reports in English, we think that our colleagues will be able to share the potential of our country's plastics industry with the most up-to-date business partners in the global marketplace.

Hereby, presenting our current reports and information files relating with our industry, we would like to thank all of our colleagues who have contributed to this day's achievement of our industry, who has taken a position as a locomotive mission in the development of our country.

Best regards,

Yavuz EROĞLU PAGEV President



CONTENTS

- 1. PLASTIC RAW MATERIALS COVERED BY REPORT
- 2. PRODUCTION CAPACITY
- 3. PRODUCTION
- 4. FOREIGN TRADE
 - 4.1. IMPORTS
 - 4.2. IMPORTS BY COUNTRIES
 - 4.3. EXPORTS
 - 4.4. EXPORTS BY COUNTRIES
 - 4.5. FOREIGN TRADE DEFICIT
 - 4.6. IMPORT AND EXPORT PRICES
- 5. DOMESTIC CONSUMPTION
- 6. MAIN APPLICATION AREAS FOR POLYSTYRENE IN TURKEY
- 7. SUPPLY AND DEMAND
- 8. PAGEV PROJECTS



1. PLASTIC RAW MATERIALS COVERED BY REPORT

The plastic raw material covered by the analysis is Polystyrene HS Code 3903. In the analysis, foreign trade data is taken as 3903 HS Code sum.

HS Code	Definition
39.03	Styrene polymers (in the first form):
	Polystyrene:
3903.11.00.00.00	expandable
3903.19.00.00.00	Others
3903.20.00.00.00	Styrene-acrylonitrile (SAN) copolymers
3903.30.00.00.00	Acrylonitrile-butadiene-styrene (ABS) copolymers
3903.90	Others:
3903.90.10.00.00	Only the styrene and allyl alcohol copolymer (acetyl value 175 or more)
3903.90.20.00.00	The brominated polystyrene (58% by weight or more but not 71% by weight containing bromine, in one of the Figures given in Note 6 (b) of this chapter,
3903.90.90.00.00	Others

Table 1: Styrene Polymers by Hs Code Covered By the Report

Source: Turk Stat and ITC Trade Statistics

2. INSTALLED CAPACITY

Turkey has 170 MT/year of EPS, 20 MT/year of HIPPS and 20 MT/year of GPPS production capacity. RAGAGO has EPS production with an annual capacity of 150 MT/year and ASCHEM has 20 MT/year of EPS, 20 MT/year of GPPS and 20 MT/year of HIPS in Turkey. Total installed capacity of PS accounts for 210 MT/year.

	RAVAGO	ASCHEM	Total
EPS	150	20	170
HIPS		20	20
GPPS		20	20
Total	150	60	210

Table: 2 Installed Capacity of Polystyrene in Turkey

Source: Manufacturing Companies

3. PRODUCTION

As the demand for polystyrene is increasing, domestic production continues its growth. Having been 147 thousand tons and 264 million dollars in 2012, the production reached up to 179 thousand tons and 226 million dollars in 2016 with an annual increasing rate of 5% on amount and decreasing rate of 3, 8% for the last 5 years.

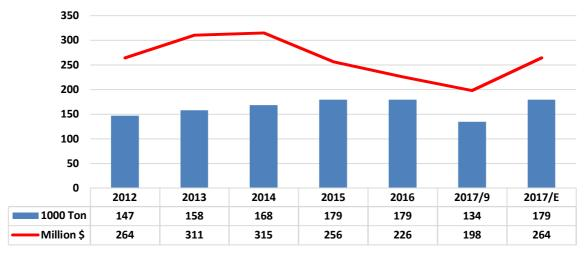


Production of 134 thousand tons and 198 million dollars in the 9 months of 2017 is expected to realize as 179 thousand tons and 264 million dollars by the end of the year, staying at almost the same level on amount and increasing by 17% on value basis.

	2012	2016	2017/9	2017/E	CAGR % 2016 / 2012	% Increase 2017/2016 (E)
1000 Ton	147	179	134	179	5,0	0,0
Million \$	264	226	198	264	-3,8	17,0

Table 3: Polystyrene Production in Turkey

Source: Manufacturing Companies



Graphic 1: Polystyrene Production in Turkey

Source: Manufacturing Companies

4. FOREIGN TRADE

4.1. IMPORTS

As domestic polystyrene production is far from meeting the demand of the growing domestic market, Turkey imports polystyrene to a large extent. However, in recent years there has been a decline in imports parallel to the increase in domestic production.

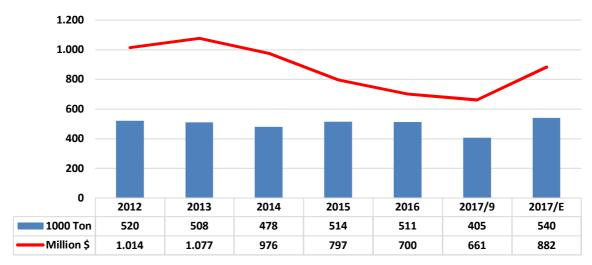
Imports of 520 thousand tons and 1 billion 14 million dollars in 2012 realized as 511 thousand tons and 700 million dollars in 2016 in the last 5 years by decreasing by 0,5% on amount and 8,8% on value basis.

In the 9 months of 2017, the imports of 405 thousand tons and 661 million dollars are expected to increase to 540 thousand tons and 882 million dollars at the end of the year increasing by 5,8% on amount and 25,9% on value basis compared to 2016.



	2012	2016	2017/9	2017/E	CAGR % 2016 / 2012	% Increase 2017/2016 (E)
1000 Ton	520	511	405	540	-0,5	5,8
Million \$	1.014	700	661	882	-8,8	25,9

Table 4: Polystyrene Imports of Turkey



Graphic 2: Polystyrene Imports of Turkey

Source: Turk Stat and ITC Trade Statistics

In the 9 months of 2017, 16% of Turkey's imports were expanded polystyrene (EPS) on amount and value basis. Other polystyrene imports shared 48% on amount and 43% on value basis.

HS Code	Definition	Amount Basis (%)	Value Basis (%)
390311	Expandable Polystyrene (EPS) (Primary Form)	16	16
390319	Other Polystyrene's (excluding EPS)	48	43
390320	Styrene-acrylonitrile (SAN) copolymers	2	2
390330	Acrylonitrile-butadiene-styrene (ABS) copolymers	25	29
390390	Other polystyrenes (Primary Form)	10	10
	Total	100	100

Table 5: Polystyrene Imports by HS Codes in Turkey (2017/9)

Source: Turk Stat and ITC Trade Statistics

4.2. EXPORTS

Exports of 37 thousand tons and 61 million dollars in 2012 decreased by 8, 1% per year on amount and by 16% on value basis respectively for the last 5 years and reached to 26 thousand tons and 30 million dollars in 2016.

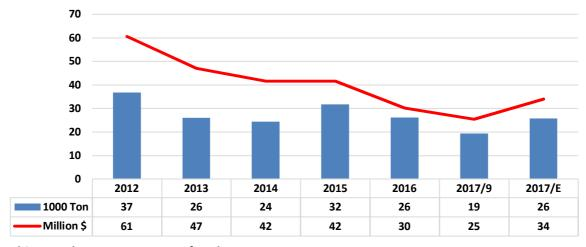


Exports of 19 thousand tons and 25 million dollars in the 9 months of 2017 are estimated to be 26 thousand tons and 34 million dollars at the end of the year, decreasing by 1,8% on amount and increasing by 12,and 5% in terms of value, compared to 2016.

	2012	2016	2017/9	2017/E	CAGR % 2016 / 2012	% Increase 2017/2016 (E)
1000 Ton	37	26	19	26	-8,1	-1,8
Million \$	61	30	25	34	-16,0	12,5

Table 7: Polystyrene Exports of Turkey

Source: Turk Stat and ITC Trade Statistics



Graphic 3: Polystyrene Exports of Turkey

Source: Turk Stat and ITC Trade Statistics

In the 9 months of 2017, share of EPS in polystyrene exports realized as 64% on amount and 56% on value basis. Other polystyrene imports shared 24% on amount and 35% on value basis.

HS Code	Definition	Amount Basis (%)	Value Basis (%)
390311	Expandable Polystyrene (EPS) (Primary Form)	64	56
390319	Other Polystyrene's (excluding EPS)	5	4
390320	Styrene-acrylonitrile (SAN) copolymers	1	0
390330	Acrylonitrile-butadiene-styrene (ABS) copolymers	7	5
390390	Other polystyrenes (Primary Form)	24	35
	Total	100	100

Table 8: Polystyrene Exports of Turkey by HS Codes (2017/9)

Source: Turk Stat and ITC Trade Statistics



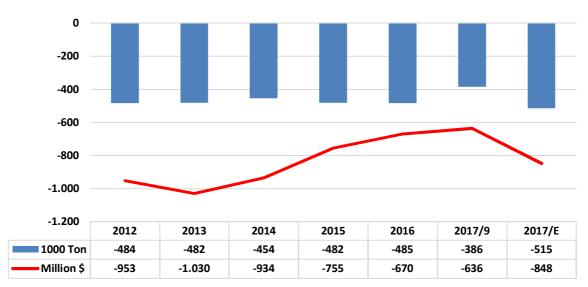
4.3. FOREIGN TRADE DEFICIT

Turkey, always gives deficit in polystyrene foreign trade both on the basis amount and value. Polystyrene foreign trade deficit realized as 485 thousand tons and 670 million dollars in 2016 and increased by 0, 1% on amount and decreased by 8,4% on value basis for the last 5 years.

	2012	2016	2017/9	2017/E	CAGR % 2016 / 2012	% Increase 2017/2016 (E)
1000 Ton	-484	-485	-386	-515	0,1	6,2
Million \$	-953	-670	-636	-848	-8,4	26,5

Table 10: Polystyrene Foreign Trade Deficit of Turkey

Source: Turk Stat and ITC Trade Statistics



Graphic 4: Polystyrene Foreign Trade Deficit of Turkey

Source: Turk Stat and ITC Trade Statistics

4.4. IMPORTS BY COUNTRIES

Turkey imported 86% of total polystyrene imports from 10 countries in the 9 months of 2017 on amount and 85% on value basis. South Korea, Belgium, Yumurtalık Free Trade Zone, Iran and France were the main import partners of Turkey.

Countries	1000 Ton	USD Million	% - Ton	% - \$
Korea	86	156	21	24
Belgium	91	143	22	22
Yumurtalık Free Trade Zone	45	65	11	10
Iran	34	47	9	7



Turkey PS – Polystyrene Industry Follow – Up Report 2017/9 Months

France	21	34	5	5
Taiwan	20	33	5	5
Germany	17	29	4	4
Austria	11	19	3	3
Spain	11	19	3	3
Italy	10	18	3	3
10 Total	347	563	86	85
Others	59	98	14	15
Total	405	661	100	100

Table 6: Polystyrene Imports of Turkey by Countries (2017/9)

4.5. EXPORTS BY COUNTRIES

In the 9 months of 2017, 71% of Turkey's total polystyrene exports on amount and 69% of on value basis destined to 10 countries. In the mentioned period, Saudi Arabia, Egypt, UAE, Israel and Romania formed the top 5 countries that Turkey exports most polystyrene.

Countries	1000 Ton	Million \$	% - Ton	% - \$
Arabia	1,8	2,4	10	9
Egypt	2,2	2,2	11	9
UAE	1,5	2,1	8	8
Israel	1,6	2,0	8	8
Romania	1,0	1,6	5	6
Kayseri Free Trade Zone	0,7	1,3	4	5
Georgia	0,8	1,3	4	5
Morocco	0,8	1,2	4	5
Azerbaijan	0,8	1,1	4	4
Netherlands	1,5	1,1	8	4
10 Total	12,7	16,3	66	64
Other	6,6	9,2	34	36
Total	19,3	25,5	100	100

Table 9: Polystyrene Exports of Turkey by Countries (2017/9)

Source: Turk Stat and ITC Trade Statistics

4.6. IMPORT AND EXPORT PRICES

Turkey's average import prices of polystyrene have been higher than average export prices in all years. In the last 5 years, import prices have declined by 8.4% on average, and export prices by 8.5%.

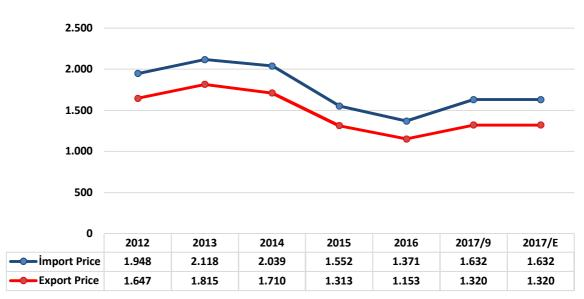


Turkey PS – Polystyrene Industry Follow – Up Report 2017/9 Months

	2012	2016	2017/9	2017/E	CAGR % 2016 / 2012	% Increase 2017/2016 (E)
İmport Price	1.948	1.371	1.632	1.632	-8,4	19,0
Export Price	1.647	1.153	1.320	1.320	-8,5	14,5

Table 11: Polystyrene Average Foreign Trade Prices of Turkey (\$ / Kg)

In the 9 months of 2017, the average import price of polystyrene was 24% above the average export price.



Graphic 5: Polystyrene Average Foreign Trade Prices of Turkey (\$ / Kg)

Source: Turk Stat and ITC Trade Statistics

5. DOMESTIC CONSUMPTION

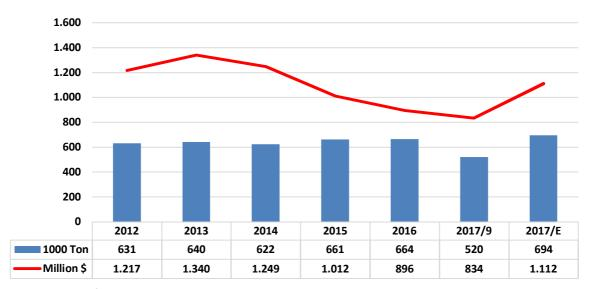
In parallel with the rapid developments in the Turkish plastics industry, the consumption of polystyrene in the industry has also shown an upward trend and has increased with a compound growth rate of 1.3% in the period covering 2012-2016. Consumption declined by an average of 7.4% per annum on value basis due to the decline in average selling prices. Consumption of 631 thousand tons in 2012 reached to 664 thousand tons in 2016.

	2012	2016	2017/9	2017/E	CAGR % 2016 / 2012	% Increase 2017/2016 (E)
1000 Ton	631	664	520	694	1,3	4,5
Million \$	1.217	896	834	1.112	-7,4	24,1

Table 12: Polystyrene Domestic Consumption of Turkey

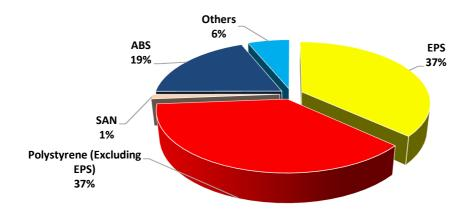
Source: Turk Stat and ITC Trade Statistics





Graphic 6: Turkey's Polystyrene Domestic Consumption

In the 9 months of 2017, EPS accounted for 37% of Turkey's domestic market consumption and other shared 37% of total. The share of ABS in total consumption is 18%. The share of the others was 1% and 6% respectively.



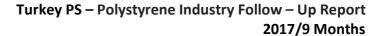
Graphic 7: Turkey's Polystyrene Domestic Consumption by Types (2017/9)

Source: Turk Stat and ITC Trade Statistics

6. MAIN APPLICATION AREAS FOR POLYSTYRENE IN TURKEY

6.1. Packaging Applications

Eggs and dairy products, meat, fish and poultry, cold drinks or packaged foods. All of these products do not deteriorate when packaged securely with polystyrene packaging materials. When good packaging, cooling and transportation practices are put together in western





society, only two percent of the food is wasted and wasted, while in developing countries this rate is 50 percent. Polystyrene has proved to be a versatile and cost-effective solution for packaging and disposable food packages whatever the product package.

6.2. Electronic Appliance Applications

Polystyrene resins meet virtually all finished product requirements in refrigerators, air conditioners, ovens, microwave ovens, hand held vacuum cleaners and mixers. Polystyrene resins are safe, low cost, and have excellent functionality due to their excellent appearance and easy process ability. For this reason, almost 26 percent of the polystyrene demand is used for injection molding, extrusion and thermoforming

6.3. Consumer Electronics Applications

Polystyrene is used everywhere in TV casters where it is the use criterion for any new trend emerging in IT equipment, i.e. combination of function, shape, aesthetics and cost / high performance ratio. Polystyrene is the first choice in media boxes, cassette boxes and valuable transparent boxes that protect CDs and DVDs.

6.4. Construction Applications

Polystyrene resins are among the most popular materials used in building and building applications such as insulating foam, roofing, facade cladding, panels, bath and shower units, lighting fixtures and fixtures. Polystyrene resins are used in these building products because of their excellent price / performance balance, good workability and other performance characteristics.

6.5. Medical Applications

Delivering new and better medical technologies to patients and doctors is a complex and timely process. Polystyrene resins are used in the production of many disposable medical applications such as tissue culture trays, test tubes, petri dishes, diagnostic components and test kit containers due to excellent clarity and workability and superior post-sterilization aesthetics.

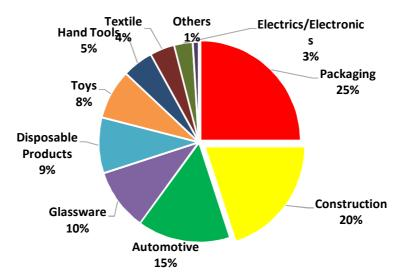
6.6. Other Applications

In addition to the general use of polystyrene, consumer goods such as toys, electric lawn and garden equipment, kitchen and bathroom accessories and other durable goods are produced from polystyrene. Polystyrene resins have an excellent cost / performance ratio and are often used in place of more costly polymers.



About % 15 of total EPS consumption comes from exports in Turkey. Only 1% of HIPS and GPPS consumption constitute from exports.

In Turkey, 25% of total polystyrene consumption is in packaging, 20% in construction, and 15% in automotive, 10% in glassware, 9% in single use and 8% in toy sectors. Other sectors account for 10% of total consumption.



Graphic 8: Turkey's Polystyrene Consumption by Industries

Source: Turk Stat and ITC Trade Statistics

7. SUPPLY AND DEMAND

It is observed that the annual average increase of Turkey's polystyrene production realized as 5% and consumption increased by 1.3% in the last 5 years, while that of imports has decreased by 0.5% and exports by 8,1%. In 2016, 77% of domestic consumption was covered by imports while 15% of production was exported.

In the 8 months of 2017, the share of imports in total domestic market consumption was 78% and the share of exports in total production was 14%.

	2012	2016	2017/9	2017/ T	CAGR % 2016 / 2012	% Increase 2017/2016 (E)
Production	147	179	134	179	5,0	0,0
Imports	520	511	405	540	-0,5	5,8
Exports	37	26	19	26	-8,1	-1,8
Domestic Consumption	631	664	520	694	1,3	4,5
Foreign Trade Deficit	-484	-485	-386	-515	0,1	6,2
Exports/Production	25	15	14	14		



Turkey PS – Polystyrene Industry Follow – Up Report 2017/9 Months

Imports/Domestic 83 77 78 78 78

Table 13: Supply and Demand for Polystyrene in Turkey

Source: Turk Stat and ITC Trade Statistics

The rapid growth trend in Turkish plastics industry has also caused the consumption for polystyrene and styrene to increase rapidly. But domestic production is far from this consumption.

Consumption forecasts indicate that import dependency for polystyrene will be over 80% by 2020.

From this point of view, Turkey seems to have an important market qualification for existing or potential petrochemical facilities in terms of production of polystyrene.

8. PAGEV PROJECTS

PAGEV which is the "Unifying Power "of the Turkish plastics industry develops different projects aiming to solve the problems outlined above. These are in summary: "Plastic Center of Excellence" and "International Regional Plastics Production Center".

8.1. PAGEV PLASTICS CENTER OF EXCELLENCE

Plastic materials, used in all areas of life, are rapidly taking place of other alternative products, because of their superior properties, in Turkey as well as in all over the world. Plastics, which usage in all sectors Increasing is becoming an indispensable material for the 21st century.

Turkish Plastics Industry which is one of the fastest growing sectors in our country despite being young, is the 6th in the world and the 2nd in Europe. Growing with the goal of leadership in Europe, the Turkish Plastics Sector aims to increase the certification and added value of its products.

PAGEV, "Unifying Power" of the Turkish Plastics industry, is leading the industry with the "PAGEV Plastic Excellence Center" for realizing this purpose. The mission of the PAGEV Center for Plastic Excellence, will include the following activities.

- ✓ Test and Laboratory Services
- ✓ Research and Development
- ✓ Certification
- ✓ Training
- ✓ Competent Consulting





With the Center of Excellence, the test and laboratory support that the plastic industry needs; will be provided to the industry. So, many problems that lead to loss of time and energy such as high test costs, overseas shipping, customs clearance, and long test times will be removed. The platforms that will provide information to and knowledge sharing in the industry will be developed by the Center and detailed training programs will be prepared and presented for the benefit of the industry. While working on the newest technologies, the Center of Excellence will work together with industry organizations, universities, research institutes, professional associations and non-governmental organizations to work for the Turkish plastics industry to be the world leader with R & D and innovation based work.

Established with the support of the Ministry of Science, Industry and Technology, PAGEV Plastic Center of Excellence will provide to the plastics industry and Turkish economy, especially the development of industrial skills and capabilities that will form the basis of Turkey's national projects.

By PAGEV Plastic Center of Excellence, which will be established by strategic cooperation, it is aimed to grow the plastic industry faster with its traceable targets, scientific quality and high potential for commercialization,

Upon completion, the Center of Excellence, which will have an area of over 30 thousand m2, rises right beside PAGEV Vocational and Technical Anatolian High School in Küçükçekmece, Istanbul. PAGEV Plastic Center of Excellence, which will make Turkey the center of plastic production in the world, will carry out innovative projects.

In addition to this, the Center will create a control mechanism for the products exported abroad. The Center will also contribute to the preservation of the reliability and reputation of the plastic products produced in Turkey. On the other hand, the introduction of poor quality and non-standard goods into the country will be prevented by determining the technical suitability of the plastic products imported from abroad without any definite importation in the laboratories.

With its superior information infrastructure, the Center of Excellence will present the important documents required by the players of the sector more economically and quickly.

By accelerating the development, we will focus on the development of products and production technologies that will increase the competitive power of our firms.

The Center of Excellence, which will develop innovative ideas by following the developments in the world plastic sector, will increase the competitive power of our firms by providing many field consultancy services from the determination of appropriate input materials to the optimization of production process.



8.2. INTERNATIONAL REGIONAL PLASTIC MANUFACTURING CENTER

Although the Turkish plastics sector, with its process capacity reaching 9 million tons, has the 6th largest plastics production capacity in the world and 2nd in Europe, imports more than 85% of the plastic raw material it needs.

One of the most important advantages of the plastics industry in Turkey is that it is located between the Middle East countries which are the main petroleum and plastic raw material producer and the European market which is the main plastic consumer.

PAGEV aims to unify the plastic raw materials potential of Middle East countries with the Turkish plastics industry's competent production capability and experience at the international regional plastic production center, which Turkey aims to establish in South East Anatolia Region.

In the center, to be established with the win - win principle, the plastics raw materials producer countries will be supplying cheap and reliable raw materials having a large volume and reliable market while Turkish plastics industry will have greater competition possibilities in the global markets with its growing production capacity and falling costs.



CONNECTING POWER OF PLASTICS INDUSTRY



PAGEV is member of;



















www.pagev.org

Halkalı Caddesi No: 132/1 Tez-İş İş Merkezi Kat: 4 Sefaköy-İstanbul Tel. +90 (212) 425 13 13 Fax. +90 (212) 624 49 26 E-Mail. pagev@pagev.org.tr